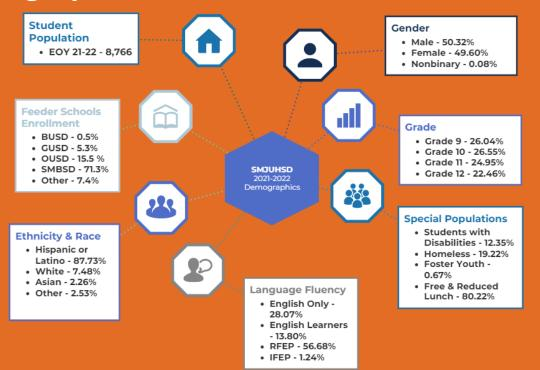
End Of Year Data 2022

CTE Pathway Completion
A.P./AHC Concurrent Enrollment
FAFSA/Dream Act Application
UC/CSU Applications/Admissions/Enrollments
Summer School

Curriculum & Instruction September 13, 2022



Student Demographics





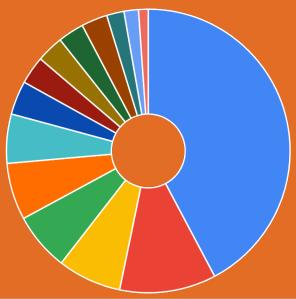
2

CTE Completers





CTE Completers 2022



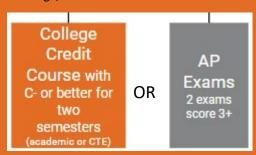
- Agriculture & Natural Resources
- Arts, Media, & Entertainment
- Health Science & Medical Technology
- Manufacturing & Product Development
- Education, Child Development, & Family Services
- Information & Communication Technologies
- Energy, Environment, & Utilities

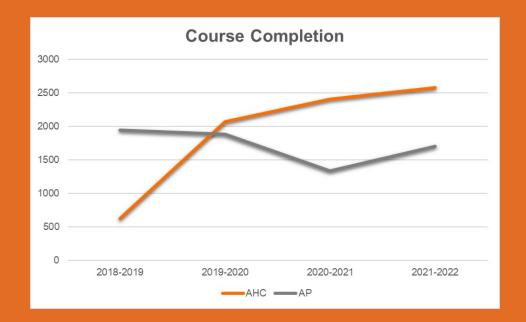
- Hospitality, Tourism, & Recreation Sector
- Transportation
- Building & Construction Trades
- Fashion & Interior Design
- Engineering & Architecture
- Business & Finance
- Marketing, Sales, & Service



Advanced Placement & AHC Concurrent Courses

College/Career Readiness Indicator:





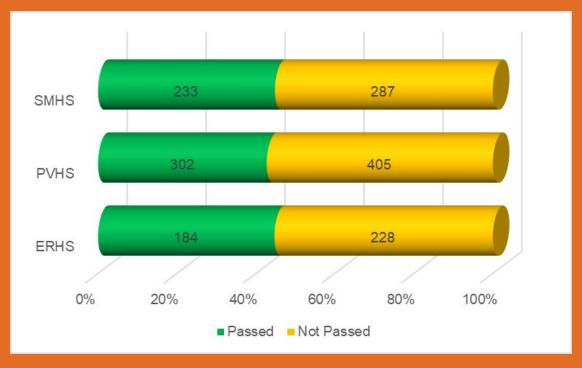


AP Exams 2022

"Passed" based on score of 3+, knowing some post-secondary schools require higher score.

AP Tests Taken: 1639 Unduplicated Students: 988

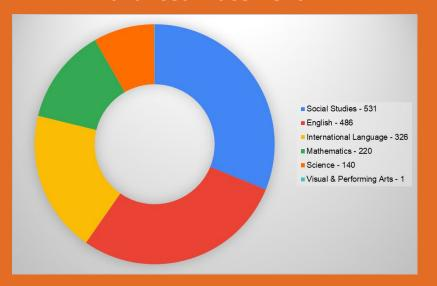
Courses: 18 Scores 3+: 719



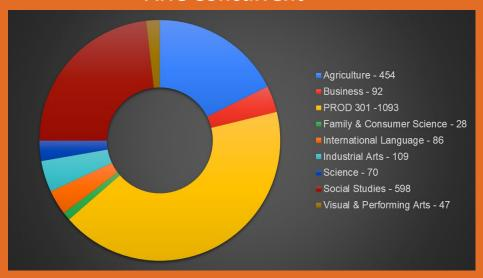


Courses Completed

Advanced Placement

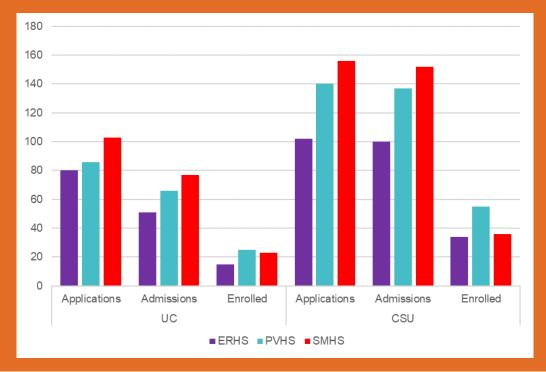


AHC Concurrent





Class of 2021 UC/CSU Applications, Admissions, and Enrollment





California Student Aid Commission Race to Submit Dashboard





Summer School



Enrollment & Courses



Incoming Freshmen



Summer Algebra Institute

District-wide Enrollment: 1,644

Total Courses Completed: 2,952 Nearly 200 8th graders completed oncampus courses such as Health, ELA/Math supports and 3D Design. 67 outgoing 7th & 8th grade students completed SAI at AHC. Site to reassess incoming 8th grade proficiency.



Questions?

