

## B

Bruce High School Calhoun County School District

> 430 East Countiss Street Bruce, MS 38915

Current contact: Dallas Gore dgore@calhounk12.com

Report Card Summary

Data Map

#### Home > Back to District

#### Select a school year:

2022-2023

**~** 

# **Accountability Data**

The Mississippi Statewide Accountability System is a single "A" through "F" school and district accountability system. Click any chart to get detailed information on the measure.

## Math

Measurements of student performance on the statewide math assessment.

#### Math Proficiency

### Math Growth

43.8%

Percent of students scoring Proficient or Advanced (Levels 4 or 5) on the statewide MAAP math or Algebra I assessment.

### Math Growth Lowest 25%

66.4%

Points awarded to students making adequate progress in performance on the statewide math assessment from one year to the next.

**62.7%** 

Points earned for growth of students in the lowest 25% of performance on the statewide math assessment.

# English

Measurements of student performance on the statewide English language arts (ELA) assessment.

English Proficiency	English Growth	
48.0%	65.3%	
Percent of students scoring Proficient or Advanced (Levels 4 or 5) on the statewide MAAP ELA or English II assessment.	Points awarded to students making adequate progress in performance on the statewide English assessment from one year to the next.	

#### English Growth Lowest 25%

## 50.3%

Points earned for growth for students in the lowest 25% of performance on the statewide English assessment.

## Other

Other measurements of student performance that factor into the accountability grade.

US History Proficiency	Science Proficiency	
89.8%	60.0%	
Percent of school students scoring Proficient or Advanced (Levels 3 or4) on the statewide US History assessment.	Percent of students scoring Proficient or Advanced (Levels 4 or 5) on the statewide Science or Biology I assessment.	
College & Career Readiness	Acceleration	
41.7%	84.8%	
Percentage of high school students that met performance benchmarks on ACT assessments.	The percentage of points earned in student participation and performance measures on accelerated courses.	
Graduation Rate		

### 80.6%

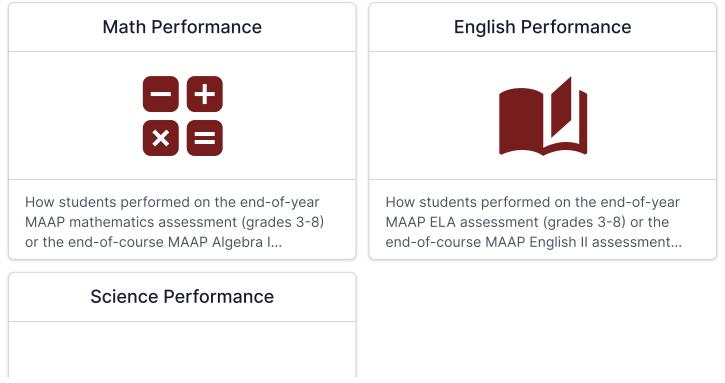
Percentage of students who graduated within four years.


# **Student Assessment Results**

The following sections show detailed information on student performance and participation on statewide assessments. Click any icon to get detailed information on the measure.

## **Student Performance**

Student performance shows detailed information about each level of performance on statewide assessments by student subgroups.





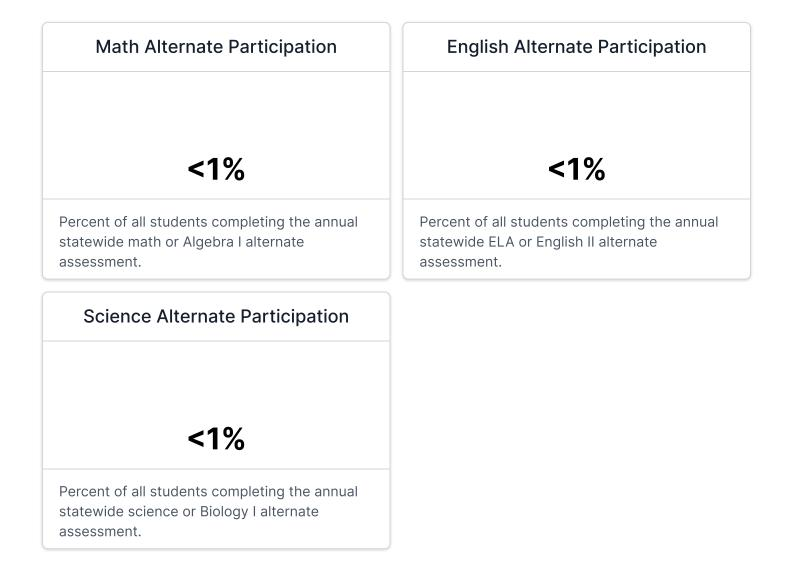
## **Student Participation**

The percent of all students enrolled in a Mississippi public school who participated in the yearly statewide assessments.

Math Participation	English Participation
98.7%	98.9%
Percent of all students completing the annual statewide math or Algebra I assessment.	Percent of all students completing the annual statewide ELA or English II assessment.
Science Participation	
96.9%	
Percent of students completing the annual statewide science or Biology I assessment.	

# **Alternate Participation**

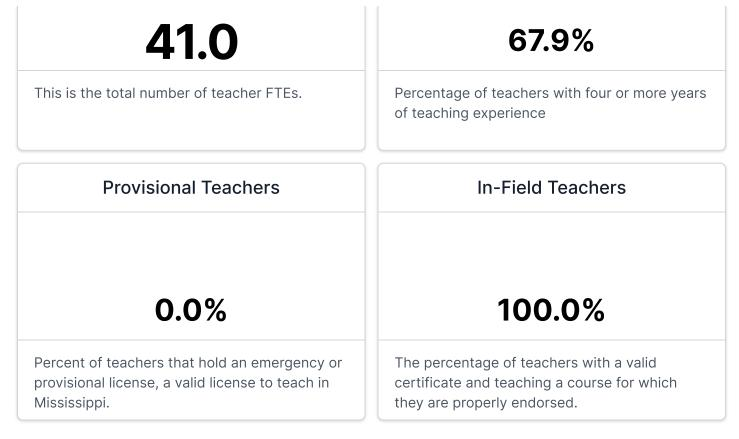
The percent of students in Mississippi public schools who participated in the yearly statewide alternate assessment for students with significant cognitive



# **Teacher Data**

The following sections includes information on the professional qualifications of teachers in the State. Click any chart to get detailed information on the measure.

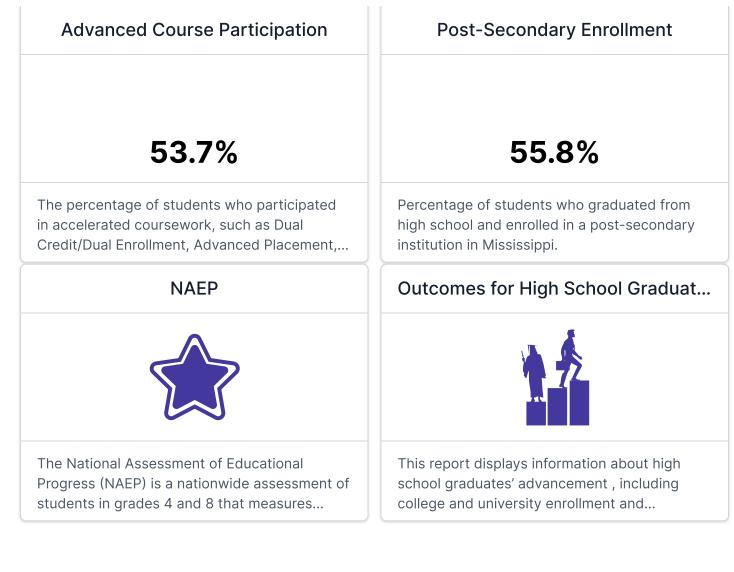
Number of Teachers	Experienced Teachers



# **Other Measures**

This section contains information on absenteeism, discipline, advanced coursework, and college/university enrollment. Click any chart to get detailed information on the measure.

Discipline	Chronically Absent Students	
	28.7%	
Rates of suspensions, expulsions, and incidents of violence.	Students absent 10% or more of the time enrolled.	





#### LINKS

Web Accessibility Statement

Agency Web Disclaimer

About Mississippi Succeeds

Blog

#### WEBSITE FEEDBACK

Jackson, MS 39205

(601) 359-3513

Name (required)

PO Box 771

Enter name

**Mississippi Department of Education** 

#### 10/11/23, 11:57 AM

Lma	Iro	auuro	$\sim$
EIIIa	110	quire	u
	 1		~

Enter email		
Vlessage (required)		
Enter message		
		/
I'm not a robot	reCAPTCHA Privacy - Terms	
	Submit Feedback $\rightarrow$	



Last updated 09/28/2023