

### **District Report Card 2018 - 2019**

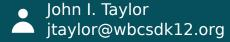
For more detailed information, please visit <a href="https://msrc.mdek12.org">https://msrc.mdek12.org</a>.



# West Bolivar Consolidated School District Rosedale, MS



909 Highway 8 PO Box 189 Rosedale, MS 38769

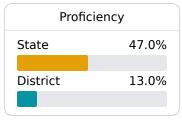


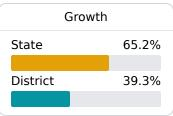
### School Accountability Grade Components

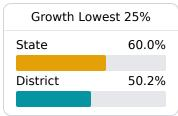
Mississippi's accountability system assigns "A" through "F" letter grades for schools and districts. Grades are based on student achievement, student growth, student participation in testing, and other academic measures.

#### Math

Measurements of student performance on the statewide math assessment.

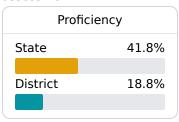


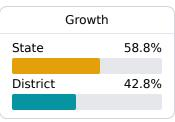


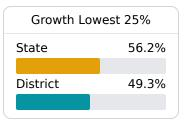


#### English

Measurements of student performance on the statewide English language arts (ELA) assessment.



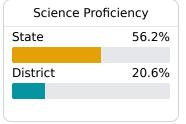




#### Other Measures

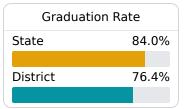
Other measurements of student performance that factor into the accountability grade.

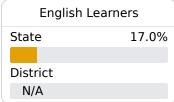
US History Proficiency	
State	55.7%
District	33.3%



College & Career Readiness		
State	37.4%	
District	12.2%	
English Le	arners	

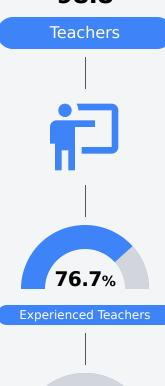
Accele	ration
State	65.9%
District	52.1%



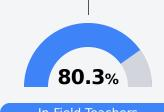


#### **Teacher Data**

98.8







In-Field Teachers

## West Bolivar Consolidated School District

#### **Detailed Assessment and Other Data** Other Data **Student Performance** The following information shows each level of student performance on statewide assessments. Math Level 1 Level 2 Level 3 Level 4 Level 5 State 5.6% State 17.7% State 31.2% State 31.3% State 14.1% District 11-20% Chronic Absenteeism District 31-40% District 21-30% District 0-10% District 0-10% Minimal Proficient Advanced Basic **Passing English** Level 1 Level 2 Level 4 Level 5 Level 3 33.5% 6.8% State 28.9% State 11.2% State 19.6% State State District 11-20% District 31-40% District 31-40% District 11-20% District 0-10% \$10.921.22 Minimal **Basic Passing** Proficient Advanced Per-Pupil Expenditure Science Level 1 Level 2 Level 3 Level 4 Level 5 State State 10.3% State 13.6% State 23.4% State 36.0% 16.7% District 21-30% District 21-30% District 21-30% District 11-20% 0-10% District **Minimal** Basic Proficient **Passing** Advanced Student Assessment Participation Post-Secondary Enrollment 100.0% 99.7% 99.7% Math Participation **English Participation** Science Participation Discipline

s School-Based Arrests \* Enfo \* Source: 2015-2016 Civil Rights Data Collection

<5%

14.1%

In-School Suspension



37.8%

Advanced Course Participation

20.8%

**Out-of-School Suspension** 

<5%

Referred to Law

Enforcement \*

142

Incidents of Violence

<5%

**Expulsions**