

District Report Card 2023 - 2024

For more detailed information, please visit https://msrc.mdek12.org.



Itawamba County School DistrictFulton, MS



605 South S. Cummings St. Fulton, MS 38843



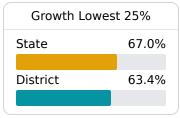
Trae Wiygul twiygul@itawambacountyschools.com

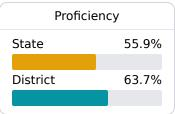
School Accountability Grade Components

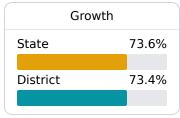
Mississippi's accountability system assigns "A" through "F" letter grades for schools and districts. Grades are based on student achievement, student growth, student participation in testing, and other academic measures.

Math

Measurements of student performance on the statewide math assessment.

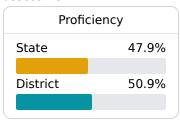


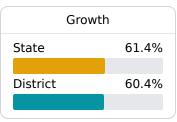




English

Measurements of student performance on the statewide English language arts (ELA) assessment.

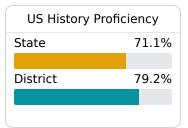


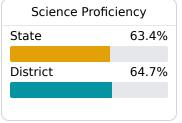


Growth Lowest 25%					
State	50.6%				
District	50.9%				

Other Measures

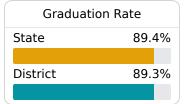
Other measurements of student performance that factor into the accountability grade.

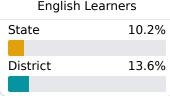




College & Career Readiness					
State	51.9%				
District	64.0%				
Fastish					

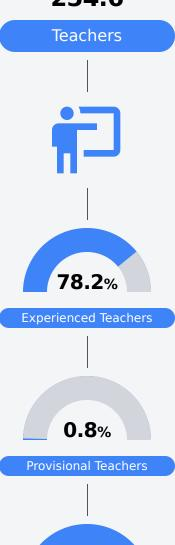
Acceleration							
State	68.4%						
District	68.8%						





Teacher Data

254.6



99.1%

In-Field Teachers



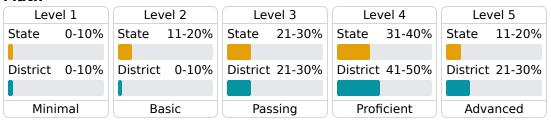
2023 - 2024 Itawamba County School District

Detailed Assessment and Other Data

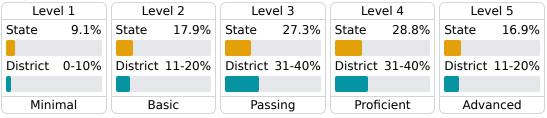
Student Performance

The following information shows each level of student performance on statewide assessments.

Math



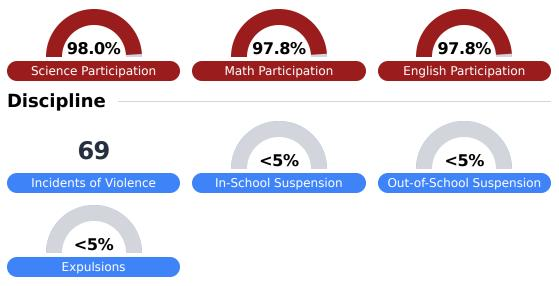
English



Science

Level 1		Level 2		Level 3		Level 4		Level 5	
State	11.2%	State	11.0%	State	19.5%	State	34.8%	State	23.5%
District	0-10%	District	0-10%	District 21-30%		District 41-50%		District 21-30%	
Minimal Basic		sic	Passing		Proficient		Advanced		

Student Assessment Participation



Other Data



18.9 %





69.3 %

Post-Secondary Enrollment



48.7%

Advanced Course Participation