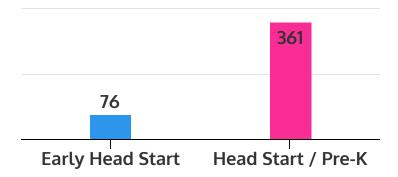
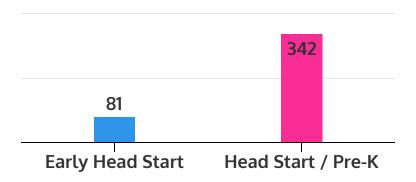


# Number of Children Served





### Number of Families Served

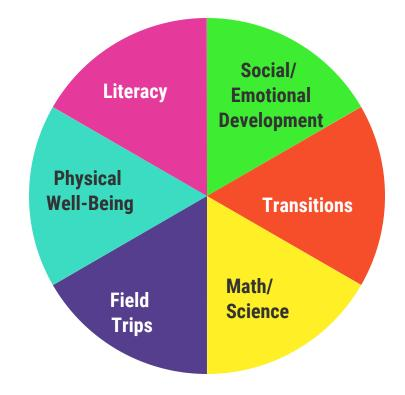


#### **Parent Involvement Activities**



Volunteering
Policy Council
Parent Meetings
Family Engagement
Fatherhood Involvement

### **Prepare Children for Kindergarten**





# 2020 Annual Report

# **Program Reviews**

February 2020 100% Compliance

# Financial Audit

Exemplary



## **2021 Proposed Funding**

- State / Federal Grants
- Focus on donations & community grants





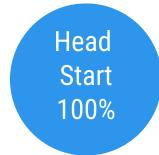




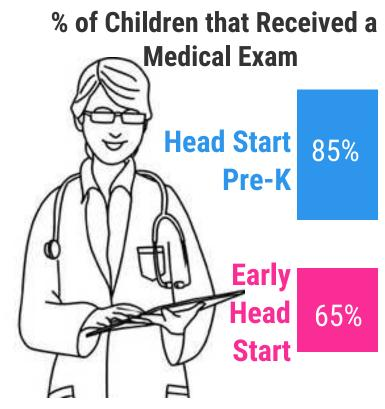
### % of Eligible Children Served


88% 85% 87% **Head Start** Pre-K (Virtual) Early Head Start

**AVERAGE MONTHLY ENROLLMENT** 



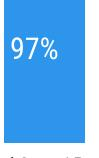
Early Head Start 100%





% of Children that Received a Dental Exam







Head Start / Pre-K

Early Head Start