

District Report Card 2022 - 2023

For more detailed information, please visit https://msrc.mdek12.org.





840 HIGHWAY 178 EAST Holly Springs, MS 38635



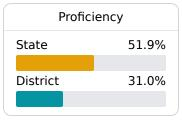
DR. IRENE WALTON TURNAGE iwalton@hssdk12.org

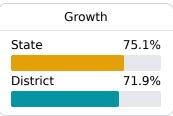
School Accountability Grade Components

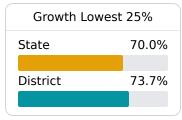
Mississippi's accountability system assigns "A" through "F" letter grades for schools and districts. Grades are based on student achievement, student growth, student participation in testing, and other academic measures.

Math

Measurements of student performance on the statewide math assessment.

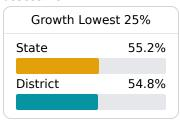


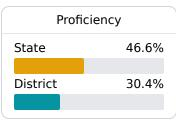


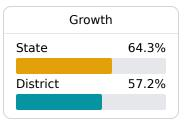


English

Measurements of student performance on the statewide English language arts (ELA) assessment.



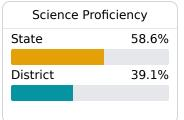




Other Measures

Other measurements of student performance that factor into the accountability grade.

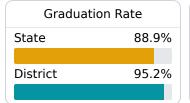
US History Proficiency				
State	71.3%			
District	45.6%			

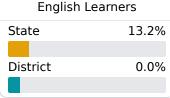


Read	liness			
State	48.9%			
District	50.0%			
English Learners				

College & Career

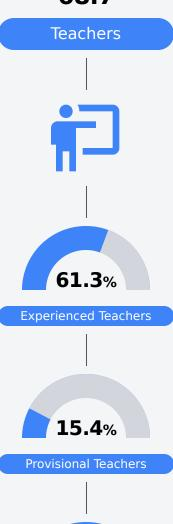
Acceleration						
State	73.5%					
District	75.6%					





Teacher Data

68.7



90.3%

In-Field Teachers



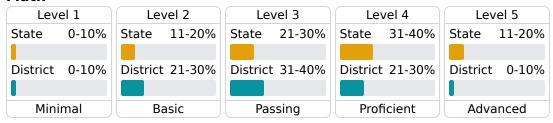
Holly Springs School District

Detailed Assessment and Other Data

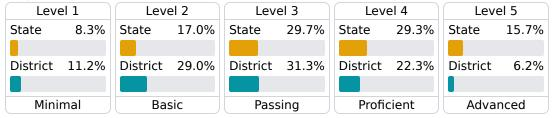
Student Performance

The following information shows each level of student performance on statewide assessments.

Math



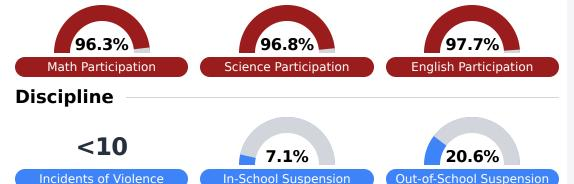
English



Science

Level 1		Level 2		Level 3		Level 4		Level 5	
State	11.4%	State	11.9%	State	20.8%	State	33.6%	State	22.3%
District	23.0%	District	19.7%	District	23.9%	District	26.3%	District	7.0%
Minimal		Bas	Basic Pas		sing Proficient		Advanced		

Student Assessment Participation



Other Data



Chronic Absenteeism



Post-Secondary **Enrollment**



Advanced Course Participation

Incidents of Violence